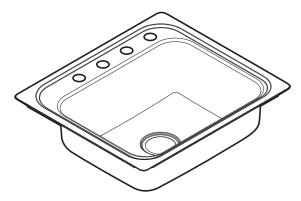


Buy it for looks. Buy it for life.®



Specifications

Model Number	Faucet Holes	Depth- Inches	Drain Placement	Model Specified
G201963	3	7	Center	
G201964	4	7	Center	

SINK DESCRIPTION

- · 2000 Series single bowl drop-in sink
- 20 gauge stainless steel, Brushed finish
- · Center drain, 1 to 4 faucet holes as indicated
- · U-channel mounting system, hardware included
- · SoundSHIELD sound absorbing system

CUT OUT DIMENSIONS

• 24 3/8" x 21 3/8" with 3/8" corner radius. Tolerance of plus or minus 1/16" is acceptable

STANDARDS

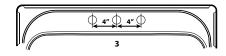
 Third party certified by IAPMO to meet ASME A112.19.3/CSA B45.4 and all applicable specifications referenced

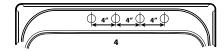
WARRANTY

• Limited lifetime warranty against material or manufacturing defects to the original consumer purchaser

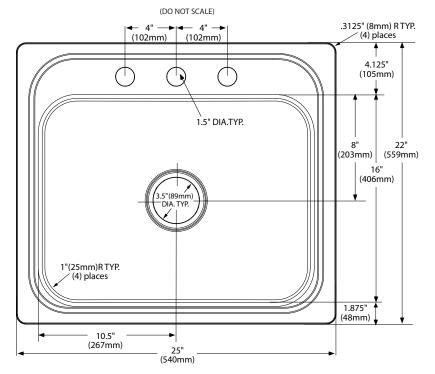
Faucet Hole Configurations

1-1/2" (38mm) diameter faucet holes 4" (102mm) Center



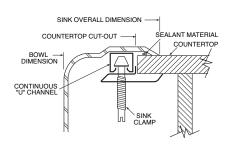


CRITICAL DIMENSIONS





Installation Detail



FOR MORE INFORMATION CALL: 1-800-BUY-MOEN